

Challenger Gold Limited

Argentina and Ecuador Gold / Copper Projects

IMPORTANT NOTICES AND DISCLAIMER



DISCLAIMER

This presentation is for informational purposes only and does not constitute an offer to sell, or solicitation to purchase, any securities. Such Offer can be made only through proper subscription documentation and only to investors meeting strict suitability requirements. Any failure to comply with these restrictions may constitute a violation of applicable securities laws. In providing this presentation Challenger Gold Limited ("CEL") has not considered the financial position or needs of the recipient. Persons needing advice should consult their stockbroker, bank manager, solicitor, attorney, accountant or other independent financial and legal advisors.

FORWARD LOOKING STATEMENTS

Various statements in this presentation constitute statements relating to intentions, future acts and events. Such statements are generally classified as "forward looking statements" and involve known and unknown risks, uncertainties and other important factors that could cause those future acts, events and circumstances to differ materially from what is presented or implicitly portrayed herein. Words such as "anticipates", "expects", "intends", "plans", "believes", "seeks", "estimates" and similar expressions are intended to identify forward-looking statements. CEL caution shareholders and prospective shareholders not to place undue reliance on these forward-looking statements, which reflect the view of CEL only as of the date of this presentation. The forward-looking statements made in this presentation relate only to events as of the date on which the statements are made.

COMPETENT PERSON STATEMENT – EXPLORATION RESULTS AND MINERAL RESOURCES

The information in this report that relates to sampling techniques and data, exploration results and geological interpretation and Mineral Resources has been compiled Dr Stuart Munroe, BSc (Hons), PhD (Structural Geology), GDip (AppFin&Inv) who is a full-time employee of the Company. Dr Munroe is a Member of the AusIMM. Dr Munroe has over 20 years' experience in the mining and metals industry and qualifies as a Competent Person as defined in the JORC Code (2012).

Dr Munroe has sufficient experience of relevance to the styles of mineralisation and the types of deposits under consideration, and to the activities undertaken, to qualify as a Competent Person as defined in the 2012 Edition of the Joint Ore Reserves Committee (JORC) Australasian Code for Reporting of Exploration Results and Mineral Resources. Dr Munroe consents to the inclusion in this report of the matters based on information in the form and context in which it appears. The Australian Securities Exchange has not reviewed and does not accept responsibility for the accuracy or adequacy of this release.

JORC CODE

It is a requirement of the ASX Listing Rules that the reporting of ore reserves and mineral resources in Australia comply with the Joint Ore Reserves Committee's Australasian Code for Reporting of Mineral Resources and Ore Reserves ("JORC Code"). Investors outside Australia should note that while ore reserve and mineral resource estimates of the Company in this document comply with the JORC Code (such JORC Code-compliant ore reserves and mineral resources being "Ore Reserves" and "Mineral Resources" respectively), they may not comply with the relevant guidelines in other countries and, in particular, do not comply with Industry Guide 7, which governs disclosures of mineral reserves in registration statements filed with the SEC. Information contained in this document describing mineral deposits may not be comparable to similar information made public by companies subject to the reporting and disclosure requirements of US securities laws. In particular, Industry Guide 7 does not recognise classifications other than proven and probable reserves and, as a result, the SEC generally does not permit mining companies to disclose their mineral resources in SEC filings. You should not assume that quantities reported as "resources" will be converted to reserves under the JORC Code or any other reporting regime or that the Company will be able to legally and economically extract them.

EXPLORATION RESULTS

Refer to Company Announcements for full details on Exploration Results. CEL is not aware of any new information or data that materially effects the information contained in those announcements

CHALLENGER EXPLORATION SNAPSHOT

Two significant discoveries, both with grade and scale, provide strategic flexibility

- Hualilan Gold Project (100% San Juan) 2.8 Moz¹ resource remains open
- High-grade system overlying a large intrusion-hosted discovery
- High-grade component of resource 1.6 Moz¹ at 5.0 g/t AuEq² (at a 2.0 g/t cut-off)
- El Guayabo Gold-Copper Project (50-100% El Oro; Ecuador) Our new discovery
- Intrusive breccia/porphyry system directly along strike from a 17 Moz Au/Cu discovery
- Initial Mineral Resource Estimate (**MRE**) of 270 mt at 0.52 g/t AuEq² for **4.5 Moz AuEq²** at CEL's 100% owned El Guayabo Project, containing a significant higher-grade core of mineralisation
 - 1.5 Moz at 1.0 g/t AuEq² (0.65 g/t AuEq cut-off) including;
 - 1.0 Moz at 1.2 g/t AuEq² (0.8 g/t AuEq cut-off) including;
 - 0.6 Moz at 1.5 g/t AuEq² (1.0 g/t AuEq cut-off)
- Transforms CEL into a two-project company with total resources of 7.2 Moz AuEq^{1,4}.
- Corporate
- EV \$140m with Maiden Ecuador resource and Hualilan Scoping Study pending
- Recent \$10m capital raising with funds used to:
 - Complete a Pre-Feasibility Study (PFS) at CEL's Flagship Hualilan Gold Project;
 - A 12,600 metres of regional exploration drilling at Hualilan
- 1 information regarding the Hualilan Gold Project MRE required under the JORC Code is provided on Slide 19 of this presentation.
- ² information regarding AuEq's required under the JORC Code is provided on Slide 19 of this presentation.
- ³ Source: Lumina Gold NI 43-101 Technical Report Cangrejos Project PFS May 2023
- ⁴ information regarding AuEq's required under the JORC Code is provided on Slide 19 of this presentation.

EL GUAYABO/COLORADO V GOLD -COPPER PROJECT - ECQUADOR

World class bulk gold discovery 5km along strike from a ~17-Moz AuEq orebody³ (258m @ 1.4 g/t AuEq from surface)

Initial Mineral Resource Estimate (MRE) of 270 mt at 0.52 g/t AuEq² for **4.5 Moz AuEq¹** at 100% owned El Guayabo Project

HUALILAN GOLD PROJECT – ARGENTINA

Resource of 2.8 million ounces¹ AuEq² which remains open in all directions. CEL has the entire district within its 600sqkm tenement package









Challenger

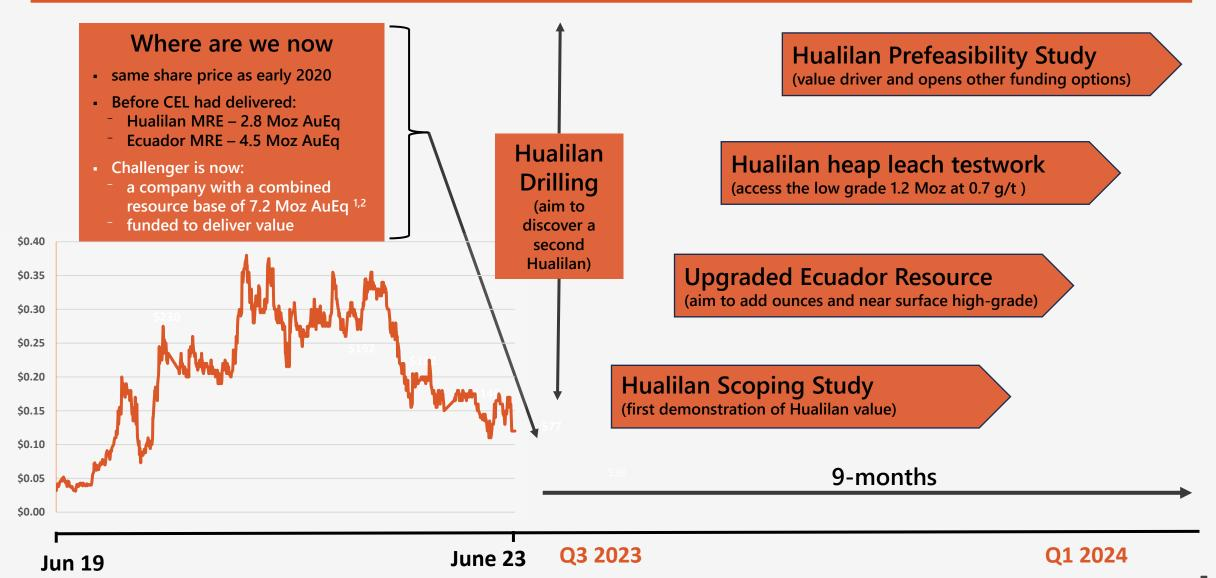
Value Drivers and Strategy



Where are we and where are we going as a company



Fund raising provides a 12-month runway and meaningful value drivers at Hualilan to be achieved



^{1,2} Refer to slide 19 for supporting information

INCREASING THE RESOURCE NOT A KEY VALUE DRIVER



Hualilan already has critical mass we need to find a second Hualilan to move the dial

- Upgraded MRE increases to 2.8 million ounces (AuEq)¹.
- Significant increase in the high-grade component of Updated MRE:

Upgraded 2023 MRE:
 2.1 Moz at 3.1 g/t AuEq¹ (1.0 g/t AuEq cut-off)

Maiden 2022 MRE:
 2.1 Moz at 1.4 g/t AuEq¹ (0.25 g/t AuEq cut-off)

- High-grade core provides flexibility and opportunity for a staged start up:
 - 1.6 Moz at 5.0 g/t AuEq¹ (2.0 g/t AuEq cut-off)
- Majority of the MRE now in Indicated Category (1.9 Moz AuEq for 67%)
- Upgrading most of the MRE to Indicated Category is a crucial step to progress the current Scoping Study and allow the option to move directly to a PFS.
- 1.9 Moz AuEq¹ in Indicated Category represents 81% of the 2.3 Moz AuEq¹ "pit constrained" component of the MRE prepared for the Scoping Study.
- Resource remains open in most directions with some of the more significant intersections outside the MRE remaining open, including (refer Table 4):
 - 13.0m at 15.5 g/t AuEq¹ (FHNV10-02): 600 metres south of the MRE
 - 4.0m at 5.8 g/t AuEq¹ (GNDD-308e): 600m vertically below the MRE
 - 42.0m at 5.9 g/t AuEq¹ (GNDD-711): open below this intersection
 - 32.5m at 3.5 g/t AuEq¹ (GNDD-790): open below this intersection

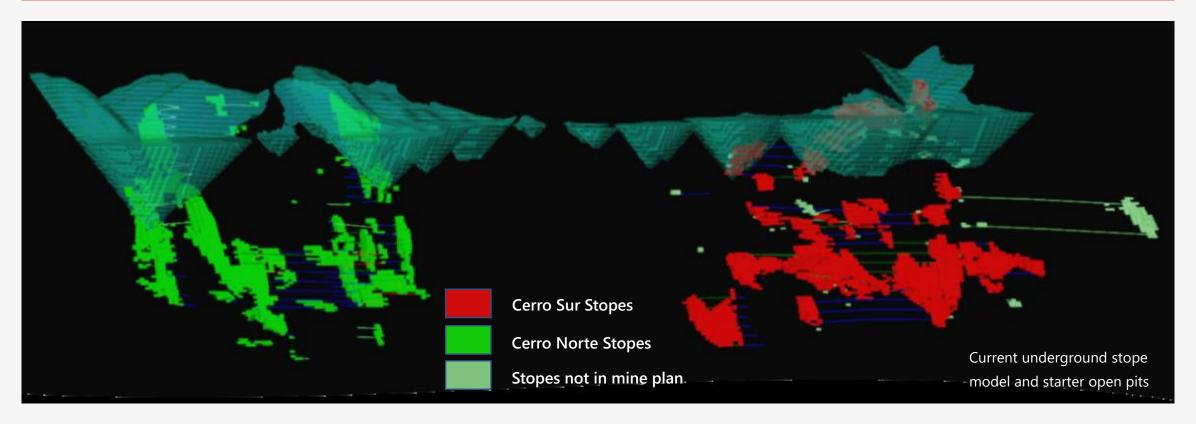
Total MRE at various cut off grades

Cut-off (g/t AuEq)	tonnes	Au (g/t)	Ag (g/t)	Zn (%)	Pb (%)	AuEq (g/t)	Oz (AuEq)
0.25	67,550,352	1.0	5.6	0.40	0.05	1.30	2,819,993
0.30	60,649,096	1.1	6.0	0.44	0.06	1.41	2,758,935
0.40	49,131,477	1.3	6.8	0.52	0.06	1.67	2,630,081
0.50	40,314,159	1.5	7.7	0.60	0.07	1.93	2,503,463
0.60	33,508,271	1.8	8.5	0.69	0.08	2.21	2,383,116
0.70	29,139,726	2.0	9.1	0.77	0.09	2.45	2,292,046
0.80	25,745,239	2.1	9.8	0.84	0.09	2.67	2,210,537
0.90	23,143,665	2.3	10.4	0.91	0.10	2.88	2,139,855
1.00	21,101,103	2.5	10.9	0.97	0.10	3.06	2,077,276
1.10	19,040,313	2.7	11.5	1.04	0.10	3.28	2,007,852
1.20	17,311,011	2.9	12.0	1.11	0.11	3.49	1,944,038
1.30	15,751,481	3.1	12.5	1.18	0.11	3.72	1,881,326
1.40	14,636,049	3.3	13.0	1.24	0.11	3.90	1,832,800
1.50	13,589,295	3.4	13.5	1.30	0.12	4.08	1,784,294
1.60	12,742,712	3.6	13.9	1.36	0.12	4.25	1,741,963
1.70	11,837,943	3.8	14.5	1.42	0.12	4.45	1,694,010
1.80	11,155,252	4.0	14.9	1.47	0.13	4.62	1,655,499
1.90	10,440,768	4.2	15.3	1.52	0.13	4.81	1,613,244
2.00	9,881,761	4.3	15.8	1.57	0.13	4.97	1,578,019
2.10	9,407,542	4.5	16.2	1.62	0.13	5.12	1,547,054
2.20	8,953,342	4.7	16.5	1.67	0.14	5.27	1,515,540
2.30	8,523,129	4.8	16.9	1.72	0.14	5.42	1,484,369
2.40	8,092,822	5.0	17.4	1.77	0.14	5.58	1,451,837
2.50	7,733,492	5.2	17.8	1.82	0.14	5.73	1,423,675
2.60	7,421,006	5.3	18.1	1.86	0.14	5.86	1,398,119
2.70	7,185,284	5.5	18.3	1.89	0.15	5.97	1,377,965
2.80	6,913,664	5.6	18.5	1.92	0.15	6.09	1,353,882
2.90	6,641,224	5.8	18.8	1.97	0.15	6.22	1,328,928
3.00	6,443,251	5.9	19.0	1.99	0.15	6.33	1,310,235

SCOPING STUDY A KEY VALUE DRIVER



Scoping Study designed to optimise for earnings/cashflow per share and produce a Project CEL can deliver

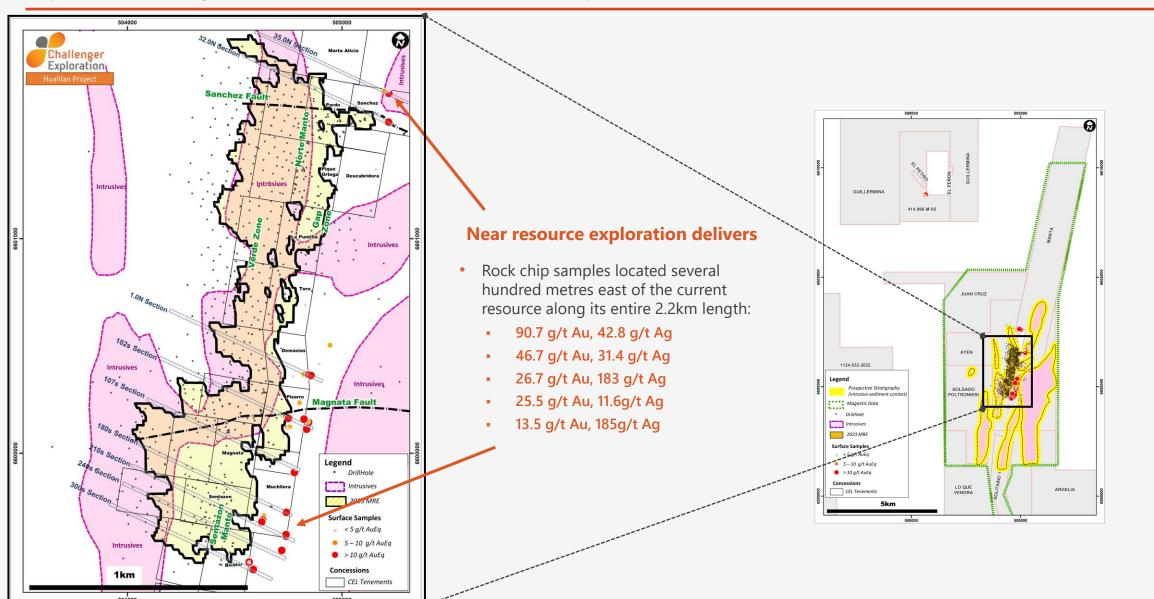


- Pit and underground mine optimisation complete with financial analysis underway
- Scoping Study will focus predominantly on the high-grade core of Hualilan (9.9mt at 5.0 g/t AuEq) in order to:
 - maximise earnings/cashflow per share from the project to best benefit shareholders
 - reduce up front capital requirements and provide options for staged start-up
- Sensible Approach: Aim is to deliver a low capex, low cost project (not capture the last 5-10% of NPV) and risk CEL's ability to deliver the Project
- PFS will evaluate larger scale options once leach and column testing is complete historical categorisation as refractory appears wrong

FINDING ANOTHER HUALILAN A KEY VALUE DRIVER



Exploration has only focussed on one side of the intrusion responsible for Hualilan



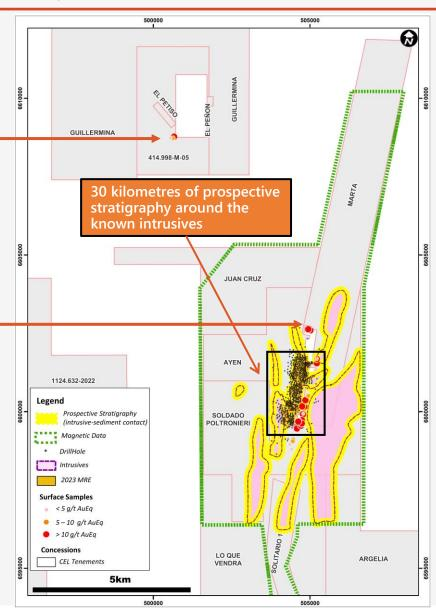
THE EXCITING OPPORTUNITY AT HUALILAN



Early regional exploration has delivered exciting targets to follow up

Initial regional exploration delivers

- Less than 5% into the program with early results developing significant new targets.
- High-grade Au-Ag stream sediment samples 10km northwest of Hualilan:
 - 54.4 g/t Au, 151 g/t Ag
 - 12.1 g/t Au, 62.1 g/t Ag
 - 7.9 g/t Au, 33.1 g/t Ag
- High-grade rock chip samples in a series of old workings
 2km north of Hualilan at Andacollo:
 - 26.9 g/t Au, 423 g/t Ag
 - 20.6 g/t Au, 1785 g/t Ag
 - 12.9 g/t Au, 23.8 g/t Ag
- 30 kilometres of prospective stratigraphy around the known intrusives
- Ground magnetics to be extended to El Penon to help define drilling targets



Maiden Mineral Resource Estimate Ecuador



MAIDEN ECUADOR MINERAL RESOURCE ESTIMATE (MRE)



Just a start - based on 2 of the 7 anomalies to produce significant drill intersections

- Maiden El Guayabo MRE of 4.5 million ounces at 0.52 g/t (AuEg)²
 - 270mt at 0.4 g/t Au, 2.6 g/t Ag, 0.1% Cu, 7.2 ppm Mo (0.3 g/t AuEq cut-off)
- Contains a coherent high-grade core of mineralisation MRE:
 - 1.5 Moz at 1.0 g/t AuEq² (0.65 g/t AuEq cut-off)
 - 1.0 Moz at 1.2 g/t AuEq² (0.80 g/t AuEq cut-off)
- 4.5Moz MRE is from 2 of the 7 main Au-Cu anomalies to produce significant drill intersections. Results on other anomalies include:
 - GY-C: 805.3m at 0.5 g/t AuEq inc. 546.7m at 0.7 g/t AuEq
 - CV-A: 773.9m at 0.4 g/t AuEq inc. 402.8m at 0.6 g/t AuEq
 - CV-B: 570.0m at 0.4 g/t AuEg inc. 307.0m at 0.5 g/t AuEg
 - CP-A: 778.2m at 0.3 g/t AuEq inc 322.1m at 0.5 g/t AuEq
- MRE to be updated following the assays from the final 5 holes of the program and surface rock saw channel sampling program GY-A and GY-B
- Adjoins the 17Moz Cangrejos Project owned by Lumina Gold (TSX : LUM)

Cangrejos Snapshot³

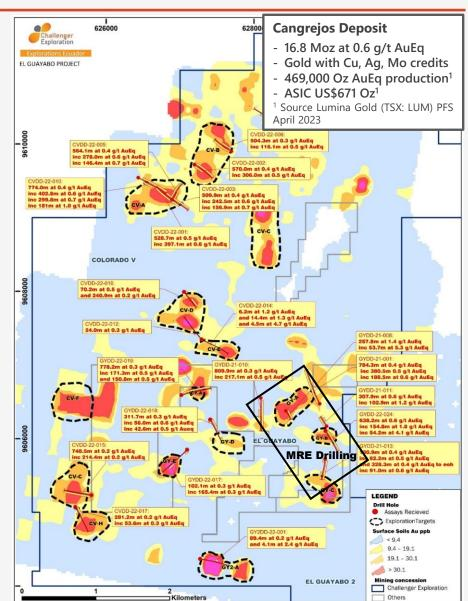
• Resource: 1,080Mt at 0.48 g/t Au, 0.09% Cu, 0.7 g/t Ag for 16.8Moz Au

• PFS (May 23): production of 469Koz AuEq annually at ASIC US\$671/oz

• Capex: US\$925 million with initial feed of 0.71 g/t Au and 0.12% Cu

NPV: US\$2.2Bn after tax at US\$1650 Au

US\$300m stream financing with Wheaton Precious Metals May 16th 2023



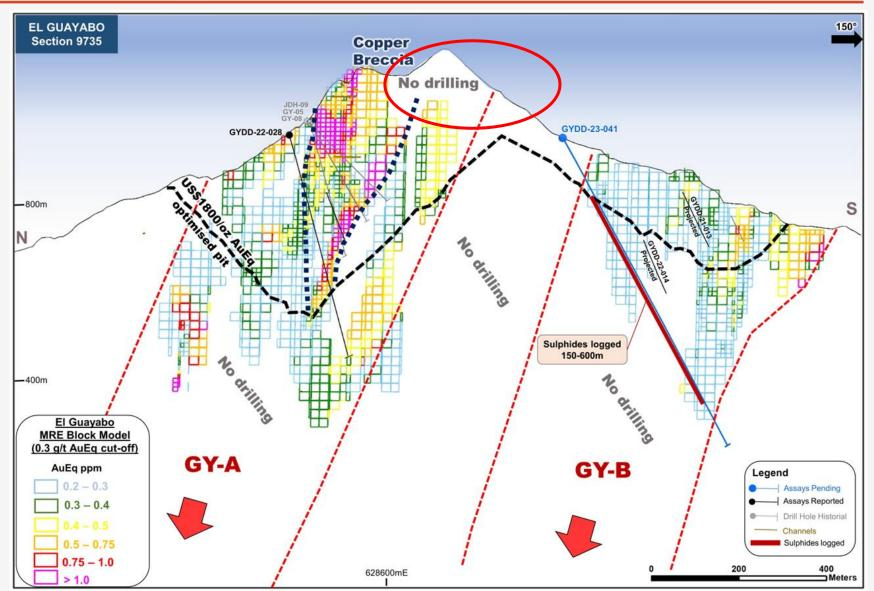
COHERENT NEAR SURFACE HIGH-GRADE COMPONENT



Potential to provide high-grade starter feed

Grade Tonnage Table (4.5 Moz² MRE)

Cut-off	mt	Au Eq	oz (AuEq)		
g/t (AuEq)		(g/t)			
0.20	450.5	0.42	6,011,670		
0.25	361.3	0.46	5,384,520		
0.30	268,.7	0.52	4,483,435		
0.35	203.7	0.58	3,816,672		
0.40	163.9	0.64	3,351,283		
0.45	119.8	0.71	2,721,294		
0.50	91.4	0.78	2,288,199		
0.55	70.3	0.86	1,934,466		
0.60	55.3	0.93	1,649,860		
0.65	45.1	1.0	1,452,225		
0.70	37.7	1.1	1,281,627		
0.75	31.7	1.1	1,149,427		
0.80	26.4	1.2	1,013,656		
0.85	21.9	1.3	891,349		
0.90	18.6	1.3	796,251		
0.95	15.6	1.4	711,302		
1.00	13.2	1.5	631,332		

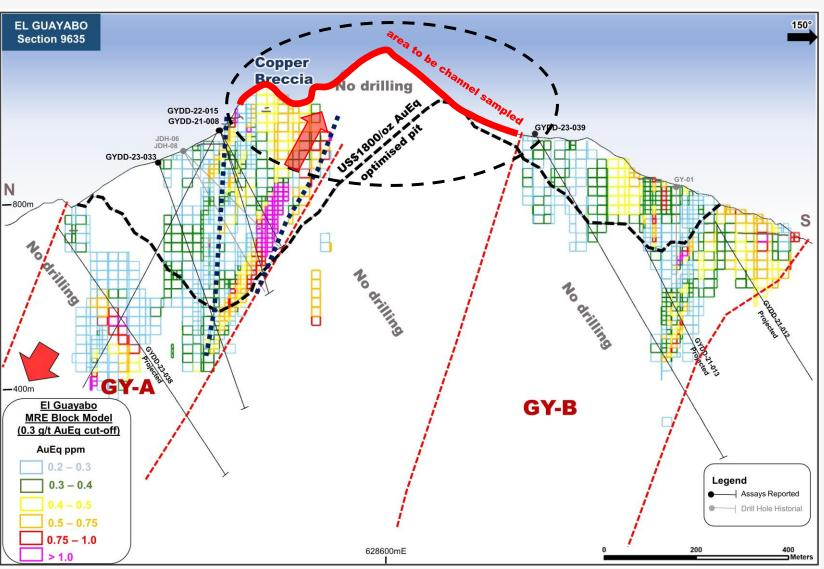


ONGOING ECUADOR WORK PROGRAM



Rock-saw channel sampling up-dip of the MRE where drilling was difficult due to the terrain

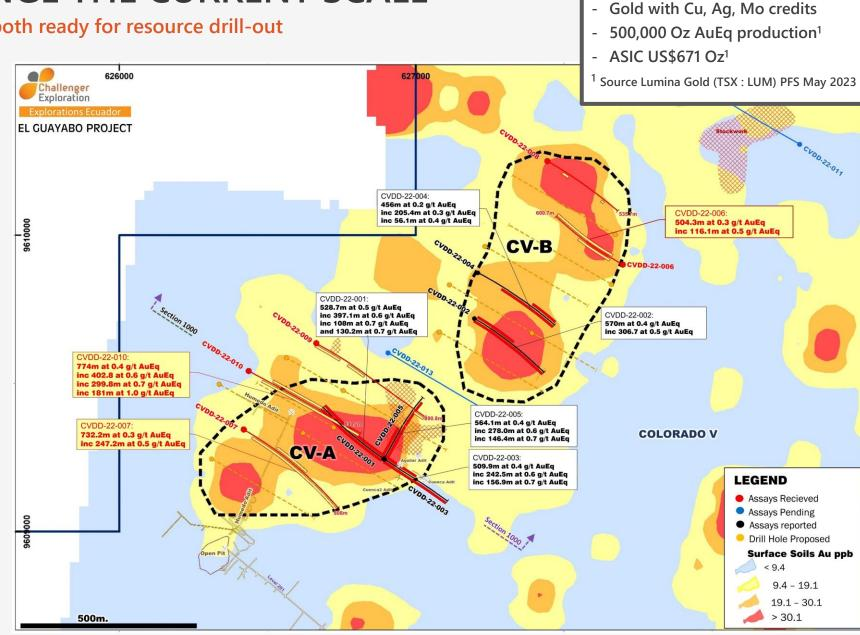
- The high-grade core of the MRE was constrained into two high-grade subdomains with a smaller search radius
- this limited the extent of the high-grade up-dip where drilling was not possible
- rock chip samples indicates the highgrades extend to surface which could significantly increase the high-grade core
- rock saw channel sampling underway to include this near-surface mineralisation in an MRE upgrade
- sampling on 50 metre lines with the same orientation as the MRE drilling
- rock saw used to recover a continuous sample ~ 40cm x 40cm
- logged and assayed with QAQC using the same procedure as drill core.
- analogous to a drill core sample.
- data can be incorporated into a resource estimation in the same way as drilling results



HOW DO WE CHANGE THE CURRENT SCALE

CV-A and CV-B at Colorado V are both ready for resource drill-out

- Outstanding results with first 10 holes intersecting mineralisation :
 - 773.9m* at 0.4 g/t AuEq⁴ incl 402.8m at 0.6 g/t AuEq⁴ incl 180.9m at 1.0 g/t AuEq⁴ and 62.4m at 1.8 g/t AuEq⁴ (CV-A)
 - 528.7m* at 0.5 g/t AuEq⁴ incl
 397.1m at 0.6 g/t AuEq⁴ incl
 108.0m at 0.7 g/t AuEq⁴ and
 130.2m at 0.7 g/t AuEq⁴ (CV-A)
 - 564.1 m at 0.4 g/t AuEq⁴ incl
 278.0m at 0.6 g/t AuEq⁴ incl
 146.5m at 0.7 g/t AuEq⁴ and (CV-A)
 - 570.0m* at 0.4 g/t AuEq⁴ incl
 306.0m at 0.5 g/t AuEq⁴ (CV-B)
- Exploration Target defined for CV-A and CV-B prior to any drilling:
 - 442-468 Mt at 0.5-1.0 g/t Au (refer ASX Release 21 August 2020)
- Initial drilling has validated this Exploration Target
- 12,500 metres drilling to generate MRE



Cangrejos Deposit

16.8 Moz Au

Valuation and Milestones



KEY MILESTONES OVER THE NEXT 9 MONTHS



Delivery of significant and value accretive milestones over the next 9 months

Hualilan Gold Project, Argentina

- Completion of Scoping Study/PEA
 - > Jul 2023 will allow shareholders to understand value
- 2. Drilling of regional exploration targets
 - Q3 2023 more significant results to follow
- 3. Second round of metallurgical studies to support PFS
 - Q4 2023 potential to add a heap leach option to PFS
- 4. PFS commence in Q3 2023
 - Q1 2024 Aim to lead directly into a BFS

El Guayabo Project, Ecuador

- Maiden Mineral Resource Estimate 100% tenements
 - ✓ Complete 4.5Moz at 0.52 g/t AuEq
- 1. Drill results 100% owned ground
 - Jul 2023 final 5 drill holes in progress
- 2. Surface and underground rock saw channel sampling
 - Ongoing aim to get near-surface high-grade into MRE
- 3. Updated Mineral Resource Estimate
 - > O3 2023 final 5 drill holes and rock saw channels

Potential Tier 2 asset at Hualilan with visibility on a Tier 1 asset in Ecuador

VALUE PROPOSITION AND FUTURE CATALYSTS



Many catalysts achieved and significant opportunity to be re-rated with several price catalysts in the short term

ounces only

at \$505 Oz

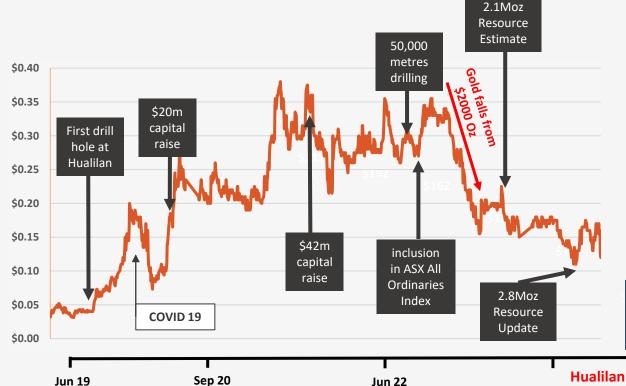
Maiden

Several Share Price catalysts as we execute our strategy

- As we execute over the next 6-9 months there will be several valuation catalysts as milestones are achieved:
 - 1. Hualilan Scoping Study

Hualilan PFS

- 2. Updated Ecuador resource
- 3. Drilling to find a second Hualilan



Construction Target date for financial close and commencement of construction in H2 2025 DFS Mineralisation remains open in all directions Target for delivery H1 2025 **PFS** Significant milestone to close the gap between \$50 Oz valuation and Peer Q1 24 Group valuation of \$120 Oz per Oz valuation to be based Hualilan MRE plus an initial Ecuador MRE **Updated Ecuador Resource** Q3 23 designed to add to the high-grade core and 9 months starter **Scoping Study O3 23** (demonstrate economic project and allows valuation based on NPV) 2.8 Moz Hualilan MRE Now trading at \$50/Oz5

⁵ Source weighted average EV/Ounce resource gold for ASX listed gold stocks not in production with a market capitalisation > \$100 million – data Gold Nerds

COMPANY STRATEGY



Deliver key milestones in Argentina and create value for CEL shareholders

Our Aspiration is to become a globally significant gold producer

Company Strategy

- Hualilan to provide a high-grade low capex operation in the near term
- Allows a sensible staged expansion (out of cashflow) to a larger and long-life bulk gold operation based on the underlying intrusion-hosted mineralisation
- Long term Hualilan makes execution of a large bulk deposit in Ecuador achievable

Hualilan Gold Project Argentina

- 2.8 million ounce MRE
- Mineralisation remains open
- Focus on finding a Hualilan repeat rather than increasing the current 2.8 Moz MRE
- Shift to progressing Hualilan into production with PFS starting Q3 2023

El Guayabo Project Ecuador

- Drilling indicates bulk gold discovery with several centres of similar scale to the adjoining 17Moz Cangrejos
- Sensible low risk approach to porphyry exploration
- Explore external funding options in the short to medium term

Our existing assets have the potential to create a significant gold company

MINERAL RESOURCE ESTIMATES AND AUEQ INFORMATION



JORC 2012 Compliant MRE'S released March 2023 and June 2023

1 Gold Equivalent (AuEq) values El Guayabo Project- Requirements under the JORC Code (Hualilan Gold Project)

- Assumed commodity prices for the calculation of AuEq is Au US\$1780 Oz, Ag US\$22 Oz, Cu US\$9,650 /t, Mo US\$40,500 /t,
- Metallurgical recovery factors for gold, silver, copper, and molybdenum are assumed to be equal. No metallurgical factors have been applied in calculating the Au Eq.
- The formula used: AuEq (g/t) = Au (g/t) + [Ag (g/t) \times (22/1780)] + [Cu (%) \times (9650/100*31.1/1780)] + [Mo (%) \times (40500/100*31.1/1780)].
- CEL confirms that it is the Company's opinion that all the elements included in the metal equivalents calculation have a reasonable potential to be recovered and sold
- 2 Gold Equivalent (AuEq) values Hualilan Gold Project-Requirements under the JORC Code (El Guayabo Gold-Copper Project)
- Assumed commodity prices for the calculation of AuEq is Au US\$1800 Oz, Ag US\$22 Oz, Cu US\$9,000/t, Mo US\$44,080/t
- Metallurgical recoveries are estimated to be Au (85%), Ag (60%), Cu (85%) Mo (50%) across all ore types (see *JORC Table 1 Section 3 Metallurgical assumptions*) based on metallurgical test work.
- The formula used: AuEq (g/t) = Au (g/t) + [Ag (g/t) x 0.012222] + [Cu (%) x 1.555] + [Mo (%) x 4.480026]
- CEL confirms that it is the Company's opinion that all the elements included in the metal equivalents calculation have a reasonable potential to be recovered and sold.

Domain	Category	Mt	Au g/t	Ag g/t	Zn %	Pb %	AuEq g/t	AuEq (Mozs)
US\$1800 optimised	Indicated	45.5	1.0	5.1	0.4	0.06	1.3	1.9
shell								
> 0.30 ppm AuEq	Inferred	9.6	1.1	7.3	0.4	0.06	1.2	0.4
Below US\$1800 shell >1.0ppm AuEq	Inferred	5.5	2.1	10.7	1.0	0.06	2.6	0.5
	Total	60.6	1.1	6.0	0.4	0.06	1.4	2.8

Note: Some rounding errors may be present

Table 1:1 Upgraded Hualilan MRE, March 2023


The MRE for the Hualilan Gold Project was first announced to the ASX on 1 June 2022 and updated 29 March 2023. The Company confirms it is not aware of any information or assumptions that materially impacts the information included in that announcement and that the material assumptions and technical parameters underpinning the Mineral Resource Estimate continue to apply and have not materially changed.

Domain	Category	Mt	Au (g/t)	Ag (g/t)	Cu (%)	Mo (ppm)	AuEq (g/t)	AuEq (Mozs)
US\$1800 optimised shell > 0.3 g/t AuEq	Inferred	212.2	0.36	2.8	0.07	6.5	0.50	3.4
Below US\$1800 shell >0.4 g/t AuEq	Inferred	56.5	0.46	1.8	0.07	7.5	0.59	1.1
Total	Inferred	268.7	0.38	2.6	0.07	7.2	0.52	4.5

Note: Some rounding errors may be present

Table 2 : Maiden El Guayabo MRE, June 2023

The MRE for the El Guayabo Project was first announced to the ASX on 14 June 2023. The Company confirms it is not aware of any information or assumptions that materially impacts the information included in that announcement and that the material assumptions and technical parameters underpinning the Mineral Resource Estimate continue to apply and have not materially changed.



Kris Knauer
CEO & Managing Director
+61 411 885 979
kris.knauer@challengerex.com

Sergio Rotondo (US/Argentina) Executive Director +1 (646) 4629237 sergio.rotondo@challengerex.com Scott Funston CFO +61 413 867 600 scott.funston@challengerex.com Elvis Jurcevi Investor Relations +61 408 268 271 ej@irxadvisors.com Jane Morgan
Media Relations
+61 405 555 618
jm@janemorganmangement.com.au